

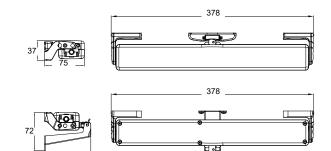
Chain actuator Thrust force 300 N Max stroke 360 mm



TANDEM

DESCRIPTION FOR TECHNICAL SPECIFICATIONS

Electric C20 actuator with double link articulated chain, enclosed in a special casing, with different mounting accessories for top and bottom hung windows. Operation at 230V 50Hz or, as an alternative, at 24V DC. Maximum applicable load 300N. Fast hooking and unhooking system of the chain to the window. Adjustment of the stroke at 240 or 360mm by an external knob. CE marked device.



87+dap



Double link chain with very high resistance on top loads



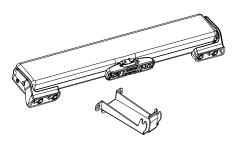
High stroke, together with a slim and attractive housing, to allow applications that require minimum size (International patent on the chain path)



Stroke end by amperometric absorption in closing to avoid chain adjustments in closing and any possible installation mistake.

TECHNICAL CHARACTERISTICS	C20 230V		C20 24V
Power supply voltage	230V ~ 50Hz		min 21V ~ max 28V DC
Max applicable load in thrust		300 N	
Max applicable load in traction		200 N	
Stroke		240 and 360mm	
Absorbed current	0,12 A		0,43 A
Idle translation speed	8 mm\s		7,5 mm\s
Duration of the idle stroke	46 s		48 s
Double insulated	YES		-
Service type		S2 of 4 min	
Operating temperature		-5°C +50°C	
Protection Class		IP 30	
Stroke end regulation in closing		not necessary	
Parallel connection option		YES	
Stroke end	Electronic in opening, by amperometric absorption in closing		
Dimensions		362x48x34 mm	
Weight*	0,970 kg		0,940 kg

* The weight may vary according to the chosen accessories



וחחסכ	от г		IPTION
-πυυυ		JESUR	

C20 standard 1 push point

CODE

3A79901

3A39901	C20 chain actuator 230V - black
3A39903	C20 chain actuator 230V - grey
3A39902	C20 chain actuator 230V - white
3A39951 3A39953 3A39952	C20 chain actuator 24V - black C20 chain actuator 24V - grey C20 chain actuator 24V - white

F

C20 Tandem standard 2 push points - Stroke 360 mm

3A79901	Kit C20 chain actuator - tandem version - 230V black
3A79903	Kit C20 chain actuator - tandem version - 230V grey
3A79902	Kit C20 chain actuator - tandem version - 230V white
3A7#000001018	Kit C20 chain actuator - tandem version - 24V black
3A7#000001020	Kit C20 chain actuator - tandem version - 24V grey
3A7#000001019	Kit C20 chain actuator - tandem version - 24V white
3A7#000001020	Kit C20 chain actuator - tandem version - 24V grey

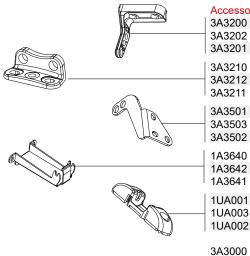
Min. inter axis between the 2 actuators: 1000mm

Description of the standard pattern for 1 push point

3A39901 C20 chain actuator 230V 1,5mt lead Frontal swivel brackets set for top/bottom hung windows Upper bracket for bottom hung windows ARS Rapid hooking device to the frame Spare parts

Description of the standard pattern for 2 push points - 230V - Stroke 360 mm

C20 chain actuator 24V (2 pcs) 6mt lead AL2/SW 230V to 24V transformer unit Frontal swivel brackets set for top/bottom hung windows (2 pcs) Upper bracket for bottom hung windows (2 pcs) ARS Rapid hooking device to the frame (2 pcs) Spare parts (2 pcs)

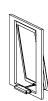


Accessories and spare parts Frontal swivel brackets set for top/bottom hung windows - black Frontal swivel brackets set for top/bottom hung windows - grey Frontal swivel brackets set for top/bottom hung windows - white Swivel brackets set for vertical mounting - black Swivel brackets set for vertical mounting - grey Swivel brackets set for vertical mounting - white Brackets set for installation on the moving part of the window - black Brackets set for installation on the moving part of the window - grey Brackets set for installation on the moving part of the window - white Upper bracket for bottom hung windows - black Upper bracket for bottom hung windows - grey Upper bracket for bottom hung windows - white ARS Rapid hooking device to the frame - black ARS Rapid hooking device to the frame - grey ARS Rapid hooking device to the frame - white

000

Standard spare parts

Special strokes < 360 mm for C20 available. Special strokes < 360 mm for C20 tandem available.



Top-hung

windows

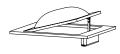


Bottom-hung windows



Bottom-hung windows





Skylights, roof windows

Cupolas